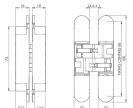


G Johns & Sons Ltd Unit D Westside Business Centre Flex Meadow Harlow, Essex CM19 5SR www.gjohns.co.uk 020 8360 7771 sales@gjohns.co.uk

Concealed Adjustable Hinge For Invisible Doors - 100mm x 22mm - Polished Brass Plated

Product Images





- Polished brass plated concealed hinge.
- Ideal for use with flush doors, where an invisible or hidden door look is required.
 - Cover caps hide the adjustment and fixing screws for an a minimalist look.
 - Totally recessed making the gap between door and frame very small.

• Easy to install and maintain

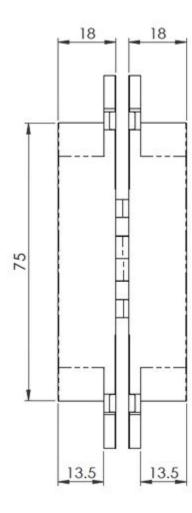
- 3D adjustable design (door can be adjusted vertically, horizontally and laterally).
- Opening angle up to 180 (when used with architrave free door frames).
- Max door weight with 2 x hinges fitted 25kg
- Max door weight with 3 x hinges fitted (hinges fitted top,middle and bottom) 30kg
- Max door weight with 3 x hinges fitted (hinges fitted 2 x top,and 1 x bottom) 40kg

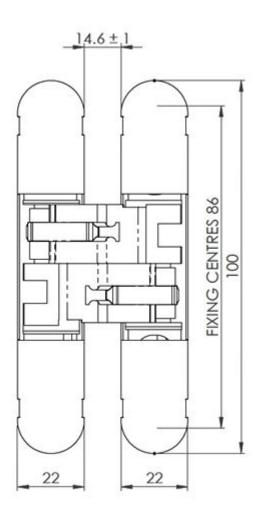
Finish

• Polished brass plated.

Dimensions

• 100mm height x 22mm width x 18mm depth,





• 3D Adjustable

• +/- 3mm Side

- +/- 3mm Height
- +/- 1.5mm Compression

Installation & Adjustment Videos

Products in this set

	×
ļ	

43428.1 - Concealed Adjustable Hinge For Invisible Doors - 100mm x 22mm - Polished Brass Plated -Each - (1 Hinge)