

G Johns & Sons Ltd Unit D Westside Business Centre Flex Meadow Harlow, Essex CM19 5SR

#### **Gamma Door Handles - Polished Brass Plated**

#### **Product Images**











#### **Description**

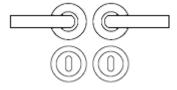
- The Gamma lever handles from the a classic design door handle set with a chunky scrolled design lever.
- Made from solid brass these handles are a highly polished shiny finish polished brass.
- These brass door handles are Ideal for residential use.

### **How To Order Lever Handles With A Rose**

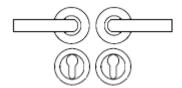
• For Non-Locking Doors - 1 x (Pair) Lever Handles Only



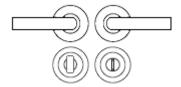
• For Locking Doors - 1 x (Pair) Lever Handles Only + 2 x (Each) Standard Escutcheons



• For Euro Cylinder Locking Doors - 1 x (Pair) Lever Handles Only + 2 x (Each) Euro Escutcheons



• For Locking Bathroom Doors - 1 x Pair Lever Handles Only + 1 x (Set) Turn & Emergency Release



# **Matching Accessories**

- Standard escutcheon (key hole cover to suit regular "chubb style locks")
- Euro profile escutcheon (key hole cover to suit euro profile cylinders)
- Turn & emergency release (a thumbturn used to lock bathroom doors, WC's and toilet doors)

### **Finish Details**

- Highly polished shiny brass with a protective lacquer coating to help protect and maintain the finish.
- These brass door handles have a sophisticated and elegant design.

### **Alternative Finishes Available**

- Polished chrome door handles
- Satin chrome door handles

## **Operation**

• Both levers are sprung to ensure the lever always returns to its starting position

#### Size Information

- Rose Diameter 50mm
- Rose Thickness 10mm
- Lever Length 120mm

# **Spindle Size**

• 8mm x 8mm square - UK Standard.

# **Fixings**

- Concealed bolt together fixings via male and female bolts.
- Grub screw fixing to spindle for extra strength once fitted to the door.
- Comes supplied with male and female bolt through fixings and 8mm spindle.

### **Usage**

- Our brass door handles are suitable for residential use.
- Suitable for internal or external use.

### **Unit Of Sale**

- Lever handles are sold in pairs. (One pair consists of 1x left hand and 1x right hand.)
- Escutcheons (key hole covers) are sold individually (each.)
- Turn and emergency releases are sold as a set (One set consists of a rose with a thumbturn fitted to the inside of the door and a rose with a coin slot fitted to the outside of the door.)



 $15242.1 - Gamma\ Lever\ Handles - Tested\ For\ Use\ With\ FD30\ /\ FD60\ Fire\ Doors - Polished\ Brass\ Plated - Pair$