

G Johns & Sons Ltd Unit D Westside Business Centre Flex Meadow Harlow, Essex CM19 5SR

Edge Lever - Round Rose Door Handles - Satin Chrome - Suitable For Use With FD30 / FD60 Fire Doors

Product Images











Description

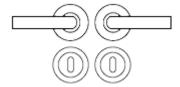
- SZM210 Edge Round rose lever handles from the Carlisle Brass Serozzetta M collection. Modern design brushed finish door handles made from a zinc alloy.
- Satin (brushed) chrome finish.
- Concealed fixings via screw on rose.
- Suitable for residential use.
- Matching satin chrome accessories available including Standard escutcheons (keyhole covers), Euro profile escutcheons and a bathroom turn & release set.

How To Order Lever Handles With A Rose

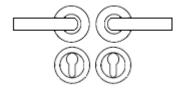
• For Non-Locking Doors - 1 x (Pair) Lever Handles Only



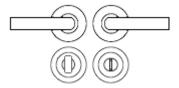
• For Locking Doors - 1 x (Pair) Lever Handles Only + 2 x (Each) Standard Escutcheons



• For Euro Cylinder Locking Doors - 1 x (Pair) Lever Handles Only + 2 x (Each) Euro Escutcheons



• For Locking Bathroom Doors - 1 x Pair Lever Handles Only + 1 x (Set) Turn & Emergency Release



Matching Accessories

- Standard escutcheon (key hole cover to suit regular "chubb style locks")
- Euro profile escutcheon (key hole cover to suit euro profile cylinders)
- Turn & emergency release (a thumbturn used to lock bathroom doors, WC's and toilet doors)

Base Material

• Made from zinc alloy.

Finish Details

• Satin chrome - A grey colour with blue undertones and visible brush marks in the surface of the item.

Alternative Finishes Available

Polished chrome

Operation

• Both levers are sprung to ensure the lever always returns to its starting position.

Size Information

- Rose Diameter 51mm
- Rose Thickness 10mm
- Lever Length 120mm

Spindle Size

• 8mm x 8mm square - UK Standard.

Fixings

- Screw on rose.
- Concealed bolt together fixing.
- Comes supplied with M4 male and female bolt through fixings and 8mm spindle.
- Grub screw fixing to spindle for extra strength once fitted to the door.

Usage

- Suitable for residential use.
- Suitable for internal or external use.

Unit Of Sale

- Lever handles are sold in pairs. (One pair consists of 1x left hand and 1x right hand.)
- Escutcheons (key hole covers) are sold individually (each.)
- Turn and emergency releases are sold as a set (One set consists of a rose with a thumbturn fitted to the inside of the door and a rose with a coin slot fitted to the outside of the door.)



20457.1 - Edge Lever Handles - Tested For Use With FD30 / FD60 Fire Doors - Satin Chrome - Pair