

G Johns & Sons Ltd Unit D Westside Business Centre Flex Meadow Harlow, Essex CM19 5SR www.gjohns.co.uk 020 8360 7771 sales@gjohns.co.uk

#### Plain White Porcelain Lever On Rose - Carlisle Brass - Polished Brass - Suitable For Use With FD30 / FD60 Fire Doors

#### **Product Images**



#### Description

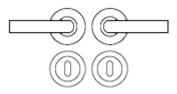
- The PLW porcelain levers are traditional round rose lever handles from Carlisle Brass. These classic Victorian design door handles feature a plain white porcelain lever fitted to polished brass rose..
- Fixing rose and neck are made from solid brass.
- Traditional face fix rose, these handles are screw fixed to the door using slotted brass wood screws.
- Suitable for residential use.
- Matching polished brass accessories available including Standard escutcheons (keyhole covers), and a bathroom turn & release set.

# How To Order Lever Handles With A Rose

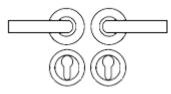
• For Non-Locking Doors - 1 x (Pair) Lever Handles Only



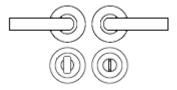
• For Locking Doors - 1 x (Pair) Lever Handles Only + 2 x (Each) Standard Escutcheons



• For Euro Cylinder Locking Doors - 1 x (Pair) Lever Handles Only + 2 x (Each) Euro Escutcheons



• For Locking Bathroom Doors - 1 x Pair Lever Handles Only + 1 x (Set) Turn & Emergency Release



### **Matching Accessories**

- Standard escutcheon (key hole cover to suit regular "chubb style locks")
- Turn & emergency release (a thumbturn used to lock bathroom doors, WC's and toilet doors)

### **Base Material**

Made from solid brass

### **Finish Details**

- Polished brass with a white porcelain lever.
- Highly polished shiny brass with a protective lacquer coating to help protect and maintain the finish.

## **Alternative Finishes Available**

• Polished chrome.

## Operation

• Both levers are sprung to ensure the lever always returns to its starting position.

### **Size Information**

- Rose Diameter 57mm
- Rose Thickness 10mm

# Spindle Size

• 8mm x 8mm square - UK Standard.

# **Fixings**

- Traditional face fix design via wood screws.
- Comes supplied with matching raised head slotted wood screws and 8mm spindle.

## Usage

- Suitable for residential use.
- Suitable for internal or external use.

# **Unit Of Sale**

- Lever handles are sold in pairs. (One pair consists of 1x left hand and 1x right hand.)
- Escutcheons (key hole covers) are sold individually (each.)
- Turn and emergency releases are sold as a set (One set consists of a rose with a thumbturn fitted to the inside of the door and a rose with a coin slot fitted to the outside of the door.)

#### **Products in this set**

_	
×	

30188.1 - Lever Handles Only - Tested For Use With FD30 / FD60 Fire Doors - White Porcelain & Polished Brass - Pair